

Unit 11, Gunnels Wood Park, Stevenage, Hertfordshire SG1 2BH Sales@elecro.co.uk | +44 (0) 1438 749474



www.elecro.co.uk

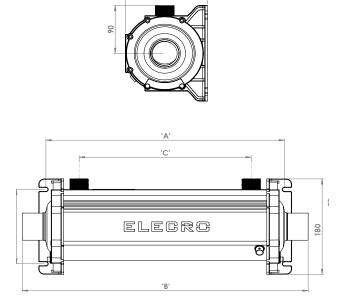


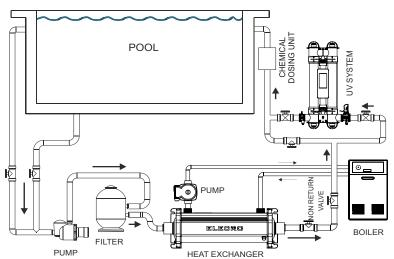
FEATURES

- · Three models ranging from 30-kW to 75-kW
- · High efficiency, titanium spiral coil is fully immersed in the secondary chamber
- · Coiled grade 1 titanium primary casing
- · Salt and sea water compatible
- · 30 bar (primary) and 5 bar (secondary) pressure tolerance
- · Low pressure drop

- With optional Smart Touchscreen Controller and Booster Pump
- · Temperature and flow sensor port
- · Floor or wall mountable

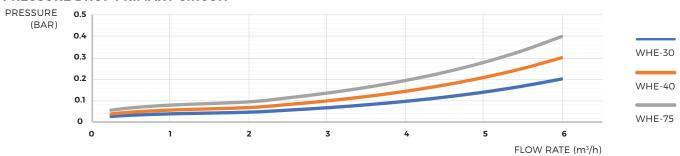
TECHNICAL DRAWINGS



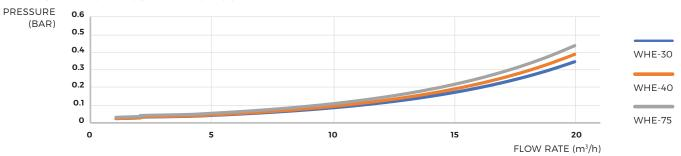


PRESSURE DROP

PRESSURE DROP PRIMARY CIRCUIT



PRESSURE DROP SECONDARY CIRCUIT



SPECIFICATIONS

PRIMARY CIRCUIT

FLOW TUBE	Coiled grade 1 titanium	
WATER CONNECTIONS	1" BSP male fittings	
WORKING PRESSURE	30 bar maximum	

SECONDARY CIRCUIT

FLOW TUBE	Grade 1 titanium	
WATER CONNECTIONS	1.5" BSP female fittings	
WORKING PRESSURE	5 bar maximum	

MODELS

	STANDARD POWER OUTPUT	'A'	DIMENSION 'B'	DIMENSION 'C'	NET WEIGHT	GROSS WEIGHT	VOLUME
	FOWERGOIFOT	mm	mm	mm	kg	kg	m³
WHE-30	30-kW (102K BTU)	382	476	262	3.0	3.9	0.055
WHE-40	40-kW (136K BTU)	430	515	310	3.2	4.1	0.055
WHE-75	75-kW (256K BTU)	674	759	554	4.9	6.2	0.075

STANDARD OUTPUT	PRIMARY FLOW	PRIMARY PRESSURE LOSS	SECONDARY FLOW	SECONDARY PRESSURE LOSS	ΔT 50°C	ΔT 60°C	ΔT 70°C
		Bar	m³/h	Bar	kW	kW	kW
30-kW	1.1	0.061	12	0.05	26	30	34
40-kW	2.4	0.068	15	0.05	34	37	40
75-kW	3.0	0.068	18	0.07	54	64	75

